Homegrown Renewable Energy

The Economics of a Renewable Energy Payment in Minnesota

John Farrell, ILSR

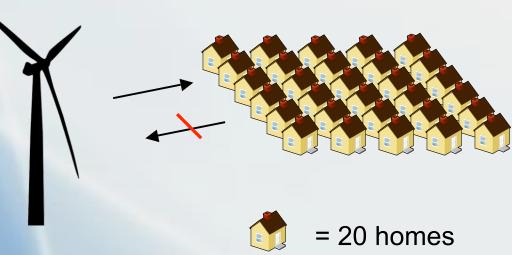
Presentation for a conference, Bringing Renewable Energy Home in Northfield, MN, January 9, 2009

Outline

The need for new rules
The advantages of local ownership
The REP Impact in MN

Challenges

- One turbine powers 600 households
- But 600 households can't collectively own a turbine



Challenges

Incentives

- Federal PTC not accessible
- Capital
 - Most households don't have finance operations
- Collective investment rules

New Rules

Reform the PTC
Allow all income
Make refundable

New Rules

Berkeley Finance Model

- Municipal bonds
- Aggregate purchasing
- Property tax assessment

New Rules

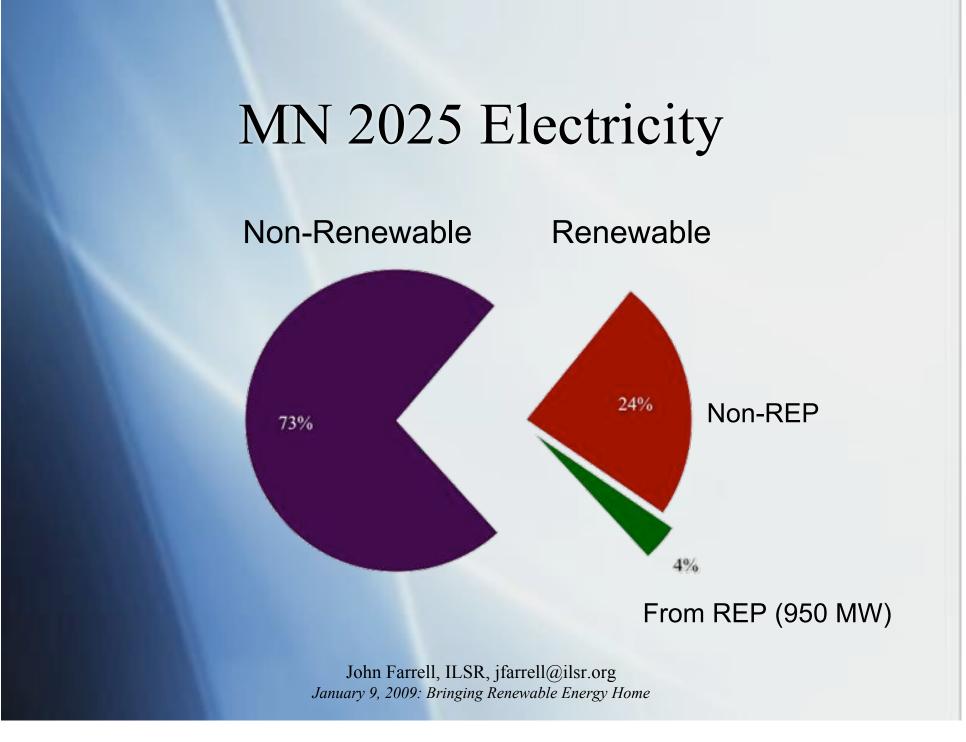
Renewable Energy Payments

- 20-year, fixed
- No tax liability or taxpayer subsidy
- No expiration

 Can be done at the state level to increase energy security and economic impact.

Local Ownership

- 2x the jobs per MW
- 4-5x more economic impact per MW
- YIMBY
- Dispersed



32 cents

REP Premium over business as usual

Cost per month for the average MN household



424 More Jobs

Local ownership jobs multiplier = 1.92
830 MW absentee = 461 jobs
830 MW local = 885 jobs

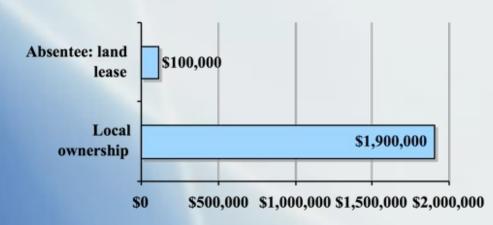
\$132 million

Economic Impact

- Absentee 830 MW = \$41 million
- Local 830 MW = \$173 million

Project Benefits

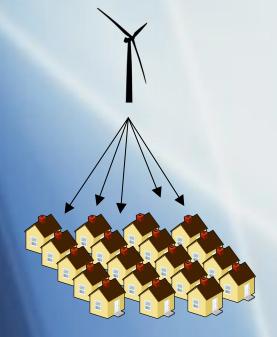
One 2-MW turbine20-year contract



20-Year Cash Flow

Project Benefits

Local ownership: 1 turbine \$100,000 to 19 households



Absentee ownership: 1 turbine \$100,000 to 1 household

Summary

- Need new rules
- Local ownership
- MN Renewable Energy Payment
 - 32 cents a month
 - +424 jobs
 - +\$132 million economic impact

Thank you!

Learn more:

- Research on wind incentives, local ownership, and economies of scale
- www.newrules.org
- Contact me:
 - **612-379-3815 x210**
 - ifarrell@ilsr.org